# How to apply for an 18+ Oyster card

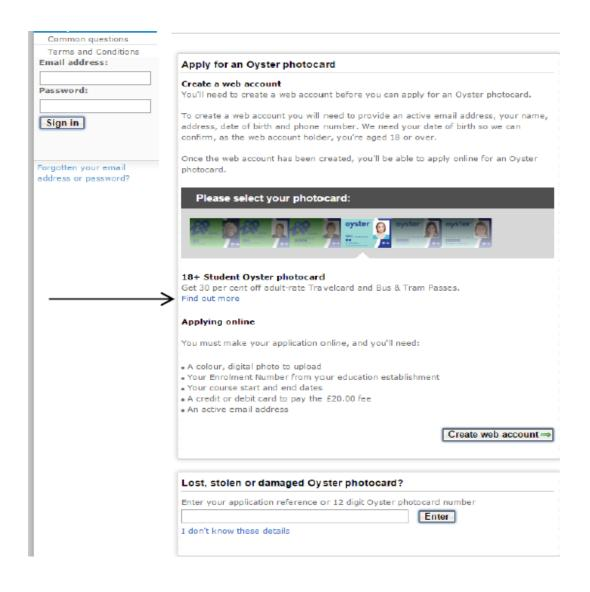




# Step 1: Go to <a href="https://photocard.tfl.gov.uk/tfl/showLogon.do?selection=student">https://photocard.tfl.gov.uk/tfl/showLogon.do?selection=student</a>

# Step 2: Ensure that 18+ Student Oyster has been selected

## Step 3: Click on "Create web account"



Step 4: Enter Anglia Ruskin University – London or click "view list of all available establishment" and the click "Apply Now"

# Get photocard

### 18+ Oyster photocard

To complete your application you'll need:

- · Your university/college enrolment number
- Your course dates
- · A colour digital photograph
- · A credit/debit card to pay the £20.00 application fee

Enter the name of your university, college, school, or establishment

Anglia Ruskin University - London



View list of all available establishments



Coming to London on a work placement?

### Step 5: Click "Continue" at the bottom of the page



### Get photocard

### 18+ Oyster photocard

Volunteering information from Team London

The Mayor's volunteering programme for London, Team London (volunteerteam.london.gov.uk) makes it quick and easy for Londoners to give their time, find volunteering opportunities and do great things for their city.

Whether it's cleaning up the environment or volunteering at one of the capital's great events, Team London mobilises the community spirit and enthusiasm of Londoners to make a difference.

Volunteering is good for your job prospects too. In a recent study by Timebank 94% of employers asked think that volunteering adds to skills and 73% would employ someone with volunteering experience over those without.

Building on all the work that is already taking place in the capital, Team London focuses efforts on areas where volunteers can make the biggest impact. These priority areas are:

Making London a better place to live - making the capital greener and cleaner, increasing healthy living, strengthening your local community, and getting involved in cultural and sporting events across the capital.

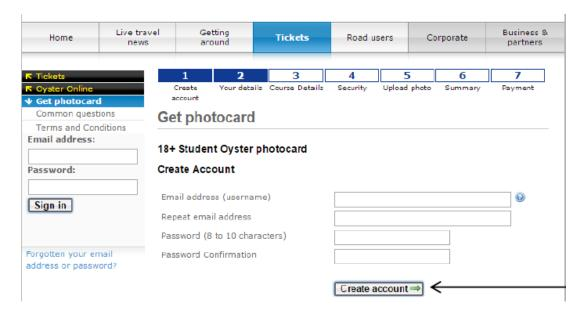
Increasing opportunities for young people - giving young people the chance to gain experience and skills.

There are thousands of volunteer opportunities listed on our volunteer opportunity search (http://volunteerteam.london.gov.uk/search/) - from helping young people gain new skills, to creating community gardens or befriending an older person, you're sure to find something to suits you.

Each month, we'll send you the Team London newsletter including the latest volunteering opportunities, plus you'll be the first to hear about volunteering roles at high-profile sporting and cultural events such as RideLondon, Euroleague Basketball and Gigs, the Mayor of London's hurking opposition.

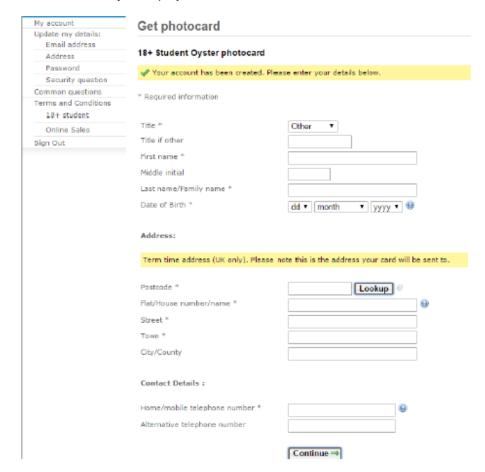
**→** Continue ⇒

Step 6: You will then have to create an account. Enter your email address and create a password, then click "Create account" at the bottom the page.



Step 7: Fill in your details on each section of the page:

- Course details
- Security
- Upload photo
- Summary and payment



Once all the information has been entered, your application will be sent to use for approval. We aim to approve application within 3-5 working days. For any other oyster card queries please contact – <a href="mailto:contactus@tfl.gov.uk">contactus@tfl.gov.uk</a>